## **EMANAT / Matija Ferlin**

# Staging a play: The glass menagerie

by Tennessee Williams

Concept and direction: Matija Ferlin

# **TECHNICAL RIDER**

Update: October 26th 2018

#### **Concept and direction**

Matija Ferlin

mailto:matija ferlin@yahoo.co.uk

#### **EMANAT OFFICE**

Contact Emanat office mailto:info@emanat.si

# EMANAT Company Administration

Andreja Lapuh Maležić mailto:info@emanat.si

#### L - line: 00 386 (1) 43 05 724

Set designer
Mauricio Ferlin
mailto:mauroferlin@yahoo.com
M - line: 00 386 (40) 29 55 85

# EMANAT Company Artistic Director


Maja Delak
<a href="mailto:maja@emanat.si">mailto:maja@emanat.si</a>
M - line: 00 386 (31) 31 10 79

## **Composer and Sound Engineer**

Luka Prinčič mailto:nova@deviator.si M - line: 00 386 (40) 66 77 98

## LD and Technical direction

Saša Fistrić
mailto:onelxcandle@gmail.com
M - line: 00 385 (95) 91 34 024



The organizer should provide the producer with technical information about the venue (dimensions, a list of technical equipment, stage plan – ground plan, side view). On the basis of this information, the performance can be adjusted to the venue.

#### SOUND and LIGHT TO BE OPERATED BY COMPANY TECHNICIANS.

## 1. GENERAL INFORMATION

Technical rider is a part of the contract between the producer and the organizer of the performance. The requirements listed in this rider are designed to allow the best possible realization of the performance. Any departures from the requirements listed below needs to be agreed upon by common consent between the producer, the performance technical assistant and the organizer. Technical adaptations are possible and are matter of further arrangements.

Running time: **85** minutes without intermission

Sound Designer/technician: 1

Set Designer/technician: 1

Light and Technical direction/technician: 1

Make up and hair: 1

Technical rider contains three plost:

- LIGHT plot (page **16**)
- SOUND plot (page **17**)
- STAGE and SET DESIGN plot (page **18**)

#### 2. STAGE

#### We require

We need you to provide photos of space (stage and audience).

- Ideal Stage Area: 14mW x 13mD

- Minimum Stage Area: 10mW x 10mD

- WHITE dance floor: 14mW x 13mD

- WHITE back drop: 15mW x 6mH

- 1 x WHITE table (dimensions 2mW x 1mD x 0, 80mH)

- **5** x CHAIR

- 1 x Gaffa tape / WHITE

- 1 x PVC tape / WHITE

- **RIGGING**: We need  $\bf{1}$  fly bar over the stage area, at the height of minimum 5,50 to 6,00meters for hanging WHITE back drop.

#### **DESCRIPTION OF SPACE**

At our arrival, the stage and theatrical space have to be empty and clean. We need bare space without any borders, legs and backdrop; please remove everything that might be seen by the audience.

WHITE dance floor to cover with it all stage area; please follow photos on page

**8,9** and **10** of technical rider.

WHITE back drop to cover the back wall with it, from wall to wall; please follow

photos on page **8,9** and **10** of technical rider.

**TABLE** please follow the photos on page **15** of technical rider.

**CHAIR** please follow the photo on page **11** of technical

rider. PLEASE, send us couple of chair photos that we can

decide.

**SET DESIGN** fixing "set design" to dance floor is made with GAFFA TAPE;

no screw in dance floor. Set design is made with wooden

supports that are light and set aside for every **0,60m**.;

please follow the photo on page **12** the **13** of technical

rider.

#### **VACUUM CLEANER:**

After the show, vacuum cleaner is needed to remove snow.

The stage should be heated to maintain the temperature of 20°C.

## We bring:

1 x Set design in several pieces; wooden suports and wall structure

01 x Hand made SNOW machine (please follow snow machine photos on page 14 of technical rider).

#### 3. LIGHT

#### We require

We need you to provide plans ( DWG or PDF ) of your stage with fly bars and a list of your <u>lighting</u> equipment stock list, so we can send you adapted light plot.

- 53 x PC / 1000W
- 12 x ETC / Source Four Zoom 25°-50° / 750W
- 04 x Asymmetric Cyclorama Floods / 1000W
- 01 x Digital Lighting Board / subs + cue / DMX512
- cables and multi plugs

Hook and security cabel: for all lighting units

Filter holders: for all lighting units

Barndoor: 48 x PC 1 kW or **BLACK** Aluminium tape

Adequate equipment (genie, ladders, focusing tower) to focus.

#### Filter cut list:

- 53 x **L201** for PC /1000W
- 53 x **R114** for PC /1000W
- 12 x **L021** for ETC / Source Four Zoom 25°-50° / 750W
- 12 x **R114**for ETC / Source Four Zoom 25°-50° / 750W

#### The show needs 2 things:

- 1. a <u>complete</u> blackout onstage with minimal light leak from FOH. This will require switching off blue works light and covering or masking emergency lighting. Please make sure that all licences and permissions are secured before the show.
- 2. The <u>Lighting Board</u> should be located in the audience last row together with <u>Sound</u> <u>Board</u>.

#### 4. SOUND

#### We require

We need you to provide a list of your <u>sound</u> equipment stock list (Manufactures, Models), so we can send you adapted sound requirements.

- ${\tt O1}$  x 8 channel mixer with separate independent stereo groups / aux / control for MAIN out and MONITORS (Yamaha, SoundCraft, or equivalent)
- 02 x min 500WATT quality monitors on stands on the stage
- $02 \times (or more) min 800WATT$  quality speakers for audience (on stands or hanging from the grid)
- 02 x min 1000WATT quality subwoofers
- **01** x Wireless Lavalier Microphone / bodypack

The <u>Sound Board</u> should be located in the audience last row together with <u>Light</u> <u>Board</u>.

#### 5. PROPS

#### We require

- O1 x printer / CANON (MP 250) / black ink
- **O1** x LAN cable (long enough to reach from stage to control desk; light and sound position)
- **O2** x USB-LAN adapter for Canon printer
- 25 x A4 white paper (per show)

#### Note:

- **PRINTER** is used during short intermission, the intermission can be max two to three minutes in show; important is printing **SPEED**; the printing document contains 6 pages and it's printed in three copies, in total 18 pages

## 6. SCHEDULE

If the following schedule is not suitable for theatre / organizer, please contact the producer or technician of the company to agree a new schedule.

Before the set – up: please make possible for the company technicians to have a look at the performing space.

## **CREW CALLS**

## **WORK SCHEDULE**

Set up and performance day:	09:00 - 13:00 set up / stage, light, sound, focus light
STAGE: 02	13:00 — 14:00 break
	14:00 — 16:00 focus light / plotting cue
LIGHTS: 04	16:00-18:00 warming up and rehearsal / sound check
SOUND:01	17:30 — 20:00 make up and hair
One to operate fly	18:00 — 19:00 break
bars and theatre	19:00-19:30 preparing for the show / <b>CLEANING</b> ( not the set
equipment if nedded.	design)
	20:00 SHOW
All other	16:00 — 18:00 warming up and rehearsal / sound
performance days:	16:00 — 18:00 warming up and rehearsal / sound 18:00 — 19:00 break
performance days: LIGHTS: 01 (board	
performance days:	18:00 – 19:00 break
performance days: LIGHTS: O1 (board operator)	18:00 – 19:00 break  17:30 – 20:00 make up and hair  19:00 – 19:30 preparing for the show / CLEANING ( not the set design )
performance days: LIGHTS: O1 (board operator) SOUND:O1 (board	18:00 – 19:00 break 17:30 – 20:00 make up and hair 19:00 – 19:30 preparing for the show / CLEANING ( not the set
performance days: LIGHTS: O1 (board operator) SOUND:O1 (board	18:00 – 19:00 break  17:30 – 20:00 make up and hair  19:00 – 19:30 preparing for the show / CLEANING ( not the set design )
performance days: LIGHTS: 01 (board operator) SOUND:01 (board operator)  Last performance:	18:00 – 19:00 break  17:30 – 20:00 make up and hair  19:00 – 19:30 preparing for the show / CLEANING ( not the set design )

#### Note:

- during set up and performance day and last performance day stage technicians of theatre will help technical crew of show to unpack and pack the set design.

## 7. WARDROBE

## We require

- **01** x spacious wardrobe (female)
- **01** x spacious wardrobe (male)
- 15 x hangers in female wardrobe for COSTUMES
- 10 x hangers in male wardrobe for COSTUMES
- 03 x clean towels in female wardrobe / per show
- 02 x clean towels in male wardrobe /per show
- hot showers available at all time
- iron and ironing board (steam iron)
- rack hangers for costumes in female and male wardrobe

#### Note:

- In case of playing more than one show we need a WARDROBE maintenance to clean THE COSTUMES".

## РНОТО:

WHITE dance floor (all stage area)

WHITE back drop (wall to wall) on these photos we have used back stage stairs for intermission in show














## **CHAIR**






## **SET DESIGN**






















## Hand made SNOW machine



## **TABLE and CHAIR**









**EMANAT** production

